

Features

- Control voltage : VC(H) = 1.8 to 5.0 V (3.0V TYP.) VC(L) = -0.2 to 0.2 V (0V TYP.)
- Low Insertion Loss : $L_{ins}1 = 0.35 \text{ dB TYP.} @ f = 2.0 \text{ to } 2.5 \text{ GHz}$ $L_{ins}2 = 0.40 \text{ dB TYP.} @ f = 4.9 \text{ to } 6.0 \text{ GHz}$
- High Isolation : ISL1 = 28 dB TYP. @ f = 2.0 to 2.5 GHz
 ISL2 = 26 dB TYP. @ f = 4.9 to 6.0 GHz
- Handling power : Pin (1dB) = +32 dBm TYP.
 @ VC(H) = 3.0 V, VC(L) = 0 V

Applications

- Bluetooth
- Wireless LAN (IEEE 802.11 a/b/g/n)
- ISM band radios


Pin Configuration And Internal Block Diagram

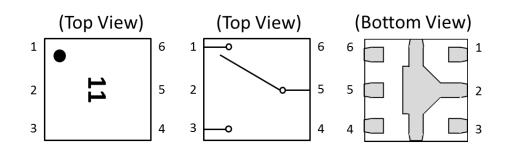
Package

 6-pin plastic Thin Small SON (XS02) Package (1.0mm x 1.0mm x 0.37mm)

Description

 The CFRF2185XS02 is a pHEMT GaAs FET Single Pole Double Throw (SPDT) Switch. This device can operate frequency from 2.0GHz to 6.0GHz, having the low insertion loss and high isolation.





Pin No.	Pin Name
1	RF1
2	GND
3	RF2
4	VC2
5	RFC
6	VC1

Remark Exposed pad : GND

Ordering Information

Part Number	Order Number	Package	Marking	Supplying Form
CKRF2185XS02-C2	CKRF2185XS02-C2	6-pin plastic	11	•Embossed tape 8 mm wide
		TSSON (XS02)		•Pin 1, 6 face the perforation
		(Pb-Free)		side of the tape
				•Qty 10 kpcs/reel

DATA SHEET : CKRF2185XS02

6GHz Middle Power SPDT Switch for WiFi/ Bluetooth

Absolute Maximum Ratings

 $(T_A=+25^{\circ}C, \text{ unless otherwise specified})$

Parameter	Symbol	Rating	Unit	
Control Voltage	VC	6.0 ^{Note 1}	V	
Input Power	P _{in}	+33 ^{Note 2}	dBm	
Operating Ambient Temperature	T _A	-45~+85	Ĵ	
Storage Temperature	T _{stg}	-55~+150	°C	

Note 1. |VC1 - VC2|≤6.0V

2. 3.0V≦|VC1 - VC2|≦5.0V

Recommended Operating Range

 $(T_A = +25^{\circ}C, unless otherwise specified)$

Parameter	Symbol	MIN.	TYP.	MAX.	Unit
Operating Frequency	f	2.0	-	6.0	GHz
Switch Control Voltage (H)	VC(H)	+1.8	+3.0	+5.0	V
Switch Control Voltage (L)	VC(L)	-0.2	0	+0.2	V

Truth Table

VC1	VC2	RFC-RF1	RFC-RF2
High	Low	OFF	ON
Low	High	ON	OFF



DATA SHEET : CKRF2185XS02

6GHz Middle Power SPDT Switch for WiFi/ Bluetooth



Electrical Characteristics

 $(T_A = +25^{\circ}C, VC(H) = 3.0V, VC(L) = 0V, Z_0 = 50\Omega, DC Block Capacitance = 8pF, unless otherwise specified)$

Parameter	Symbol	Condition	MIN.	TYP.	MAX.	Unit
Insertion Loss	$L_{INS}1$	f=2.0GHz to 2.5GHz		0.35	0.55	dB
	L _{INS} 2	f=4.9GHz to 6.0GHz		0.40	0.60	dB
Isolation	ISL1	f=2.0GHz to 2.5GHz	25	28		dB
	ISL2	f=4.9GHz to 6.0GHz	23	26		dB
Input Return Loss	$RL_{IN}1$	f=2.0GHz to 2.5GHz	23	26		dB
	RL _{IN} 2	f=4.9GHz to 6.0GHz	15	18		dB
Output Return Loss	RL _{OUT} 1	f=2.0GHz to 2.5GHz	21	24		dB
	RL _{OUT} 2	f=4.9GHz to 6.0GHz	15	18		dB
0.1dB Loss	P _{in(0.1dB)}	f=2.5GHz, VC(H)=1.8V, VC(L)=0V	+20	+23		dBm
Compression Input Power ^{Note 1}		f=2.5GHz, VC(H)=3.0V, VC(L)=0V	+26	+29		dBm
		f=6.0GHz, VC(H)=1.8V, VC(L)=0V	+19	+22		dBm
		f=6.0GHz, VC(H)=3.0V, VC(L)=0V	+26	+29		dBm
1dB Loss	$P_{in(1dB)}$	f=2.5GHz, VC(H)=1.8V, VC(L)=0V	+24	+27		dBm
Compression Input		f=2.5GHz, VC(H)=3.0V, VC(L)=0V	+29	+32		dBm
Power ^{Note 2}		f=6.0GHz, VC(H)=1.8V, VC(L)=0V	+22	+25		dBm
		f=6.0GHz, VC(H)=3.0V, VC(L)=0V	+29	+32		dBm
3rd Order Input Intercept Point	IIP ₃	f=2.5GHz, 2-tone 5MHz Spacing		+55		dBm
Switching Speed	T_{SW}	50% CTL to 90/10% RF		50	150	ns
Switch Control Current	I _{CONT}	RF none		2	10	uA

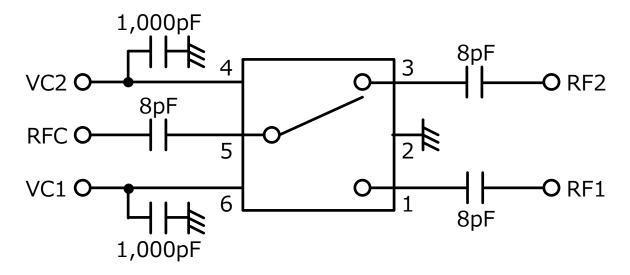
Note $1. P_{in(0.1dB)}$ is the measured input power level when the insertion loss increases 0.1dB more than that of the linear range.

2. $P_{in(1dB)}$ is the measured input power level when the insertion loss increases 1dB more than that of the linear range.



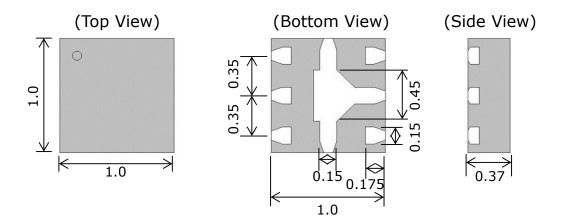
6GHz Middle Power SPDT Switch for WiFi/ Bluetooth

Evaluation Circuit



The application circuits and their parameters are for reference only and are not intended for use in actual design-ins. This device is used it is necessary to use DC Block Capacitance.

Package Dimensions



DATA SHEET : CKRF2185XS02 6GHz Middle Power SPDT Switch for WiFi/ Bluetooth



[CAUTION]

- All information included in this document is current as of the date this document is issued. Such information, however, is subject to change without any prior notice.
- You should not alter, modify, copy, or otherwise misappropriate any CDK product, whether in whole or in part.
- CDK does not assume any liability for infringement of patents, copyrights, or other intellectual property rights of third parties by or arising from the use of CDK products or technical information described in this document. No license, express, implied or otherwise, is granted hereby under any patents, copyrights or other intellectual property rights of CDK or others.
- Descriptions of circuits, software and other related information in this document are provided only to illustrate the
 operation of semiconductor products and application examples. You are fully responsible for the incorporation of
 these circuits, software, and information in the design of your equipment. CDK assumes no responsibility for any
 losses incurred by you or third parties arising from the use of these circuits, software, or information.
- CDK has used reasonable care in preparing the information included in this document, but CDK does not warrant that such information is error free. CDK assumes no liability whatsoever for any damages incurred by you resulting from errors in or omissions from the information included herein.
- Although CDK endeavors to improve the quality and reliability of its products, semiconductor products have specific characteristics such as the occurrence of failure at a certain rate and malfunctions under certain use conditions. Please be sure to implement safety measures to guard them against the possibility of physical injury, and injury or damage caused by fire in the event of the failure of a CDK product, such as safety design for hardware and software including but not limited to redundancy, fire control and malfunction prevention, appropriate treatment for aging degradation or any other appropriate measures

Because the evaluation of microcomputer software alone is very difficult, please evaluate the safety of the final products or system manufactured by you.

- Please use CDK products in compliance with all applicable laws and regulations that regulate the inclusion or use of controlled substances, including without limitation, the EU RoHS Directive.
 CDK assumes no liability for damages or losses occurring as a result of your noncompliance with applicable laws and regulations.
- This document may not be reproduced or duplicated, in any form, in whole or in part, without prior written consent of CDK.
- Please contact a CDK if you have any questions regarding the information contained in this document or CDK products, or if you have any other inquiries.



[Caution in the gallium arsenide (GaAs) product handling]

This product uses gallium arsenide (GaAs) of the toxic substance appointed in laws and ordinances. GaAs vapor and powder are hazardous to human health if inhaled or ingested.

- Do not dispose in fire or break up this product.
- $\boldsymbol{\cdot}$ Do not chemically make gas or powder with this product.
- \cdot When discard this product, please obey the law of your country.
- Do not lick the product or in any way allow it to enter the mouth.

[CAUTION]

Although this device is designed to be as robust as possible, ESD (Electrostatic Discharge) can damage this device. This device must be protected at all times from ESD. Static charges may easily produce potentials of several kilovolts on the human body or equipment, which can discharge without detection. Industry-standard ESD precautions should be used at all times.

Bluetooth is a trademark owned by Bluetooth SIG, Inc., U.S.A.

CHUO DENSHI KOGYO CO., LTD 3400, Matsubase-machi Koyama, Uki-shi, Kumamoto, 869-0512, JAPAN Tel : +81-964-32-2730 Fax : +81-964-32-3549 URL : http://www.en.cdk.co.jp/

Contact info for inquiries Electronic Devices Division Sales and Planning Depertment TEL : +81-964-32-2750 E-mail : info@cdk.co.jp FAX : +81-964-32-3549